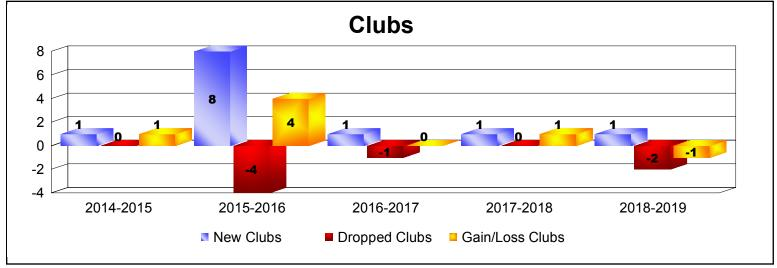
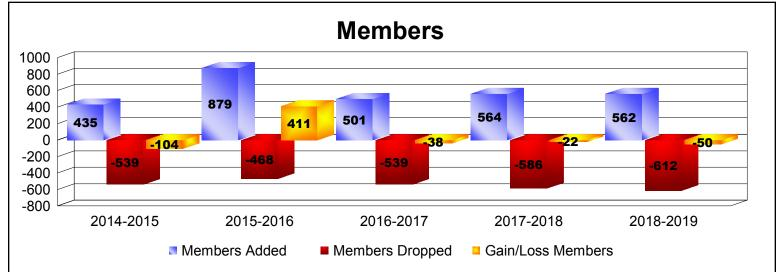
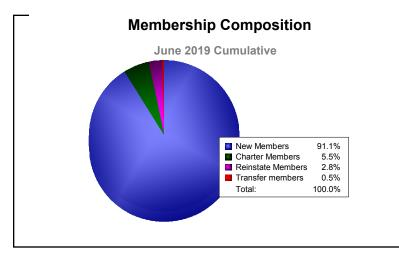
District 356 D

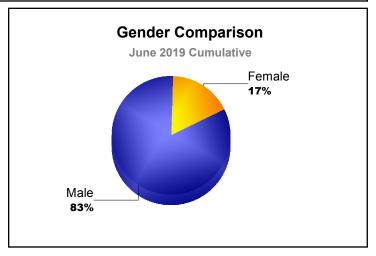
As of June 2019 Cumulative

Year	New Clubs	Dropped Clubs	Gain/ Loss Clubs	New Members	Charter Members	Reinstate Members	Transfer Members	Total Member Added	Total Members Dropped	Gain/ Loss Members
2014-2015	1	0	1	388	28	18	1	435	-539	-104
2015-2016	8	-4	4	535	328	14	2	879	-468	411
2016-2017	1	-1	0	439	46	8	8	501	-539	-38
2017-2018	1	0	1	494	57	11	2	564	-586	-22
2018-2019	1	-2	-1	512	31	16	3	562	-612	-50
Average	2	-1	1	474	98	13	3	588	-549	39









MBR0065 Page 1 of 1 10/3/2019 3:09:48PM